Federated Federated Fermes

Voting Report, Q1 2022

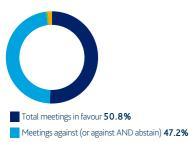
HESTA Super Fund

EOS at Federated Hermes

Over the last quarter we made voting recommendations at **644** meetings (**5,430** resolutions). At **304** meetings we recommended opposing one or more resolutions. We recommended voting with management by exception at **nine** meetings and abstaining at **four** meetings. We supported management on all resolutions at the remaining **327** meetings.

Global

We made voting recommendations at **644** meetings (**5,430** resolutions) over the last quarter.

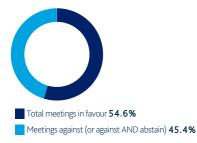


Meetings abstained 0.6%

Meetings with management by exception 1.4%

Developed Asia

We made voting recommendations at **152** meetings (**1,255** resolutions) over the last quarter.



Emerging and Frontier Markets

We made voting recommendations at **375** meetings (**2,305** resolutions) over the last quarter.



Meetings with management by exception 0.5%

North America

We made voting recommendations at **45** meetings (**541** resolutions) over the last quarter.

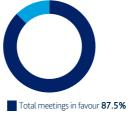


Total meetings in favour 22.2% Meetings against (or against AND abstain) 68.9%

Meetings with management by exception 8.9%

United Kingdom

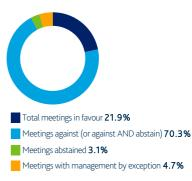
We made voting recommendations at **eight** meetings (60 resolutions) over the last quarter.



Meetings against (or against AND abstain) 12.5%

Europe

We made voting recommendations at **64** meetings (**1,269** resolutions) over the last quarter.



For professional investors only

The issues on which we recommended voting against management or abstaining on resolutions are shown below.

Global

We recommended voting against or abstaining on **895** resolutions over the last quarter.



Developed Asia

We recommended voting against or abstaining on $158\,$ resolutions over the last quarter.

Emerging and Frontier Markets

We recommended voting against or abstaining on **488** resolutions over the last quarter.



Europe

We recommended voting against or abstaining on $160\,$ resolutions over the last quarter.



North America

Other 0.6%

Board structure 59.5%

Shareholder resolution 3.8%

Audit and accounts 17.1%

Remuneration 12.7%

Amend articles 6.3%

We recommended voting against or abstaining on ${\bf 8}~{\bf 8}$ resolutions over the last quarter.



United Kingdom

We recommended voting against or abstaining on ${\bf o}\,{\bf n}\,{\bf e}$ resolution over the last quarter.

